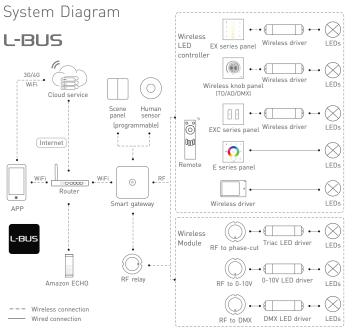


E1S-AD E series touch panel

LTECH

E1S-AD E series touch panel





1

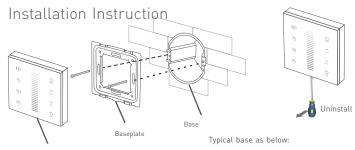
E1S-AD E series touch panel

LTECH Product Features

- 3 in 1 function: RF wireless control and 0-10V, 10VPWM output control.
- · Touch keys with chord and LED indicator.
- Adopts capacitive touch control technology on the panel, makes LED color selection more user-friendly.
- Touch panel can be controlled by remote directly or smart phone if add a gateway.

LTECH

E1S-AD E series touch panel



<u>___</u>

Touch panel

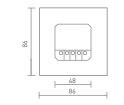
Technical Specs

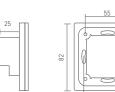
E1S-AD	Touch panel		
Input Voltage:	100~240Vac	Working Temp.:	-20°C~55°C
Wireless Signal:	RF 2.4GHz	Dimensions:	L86×W86×H36(mm)
Output Signal:	0-10V, 10V PWM	Package Size:	L113×W112×H50(mm
		Weight(G.W.):	225g

CE ROHS (warranty) 5 years)

Product Size

Unit- mm





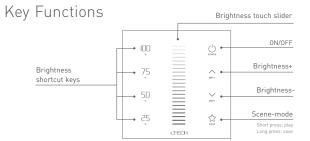
European style



86 size

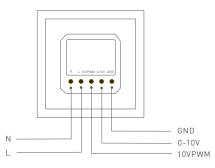


E1S-AD E series touch panel



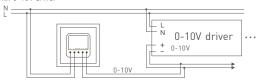
★ When blue indicator light of ⁽⁾ key is on, long press ⁽⁾ to turn on/off buzzer. When white indicator light of ⁽⁾ key is on, long press ⁽⁾ to match code.



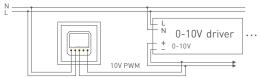




Wiring Diagram



Connect with 0-10V driver (supporting 10V PWM)



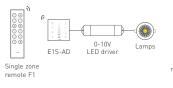
Application Composition

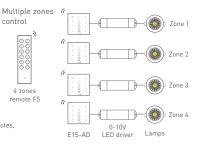


Connect with 0-10V driver

LTECH **RF** Wireless Wiring





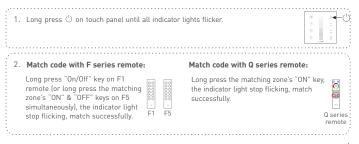


E1S-AD E series touch panel

* Touch panels can be sync controlled by multi remotes, please refer to the manual of remote's usage.

Match Code between Touch Panel & Remote

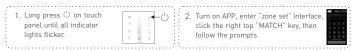
control



LTECH

E1S-AD E series touch panel

Match Code between Touch Panel & Gateway



Clear Code

Press the bottom two keys on touch panel simultaneously for 6 seconds, the indicator light flicker several times, clear code successfully.



* Please match/clear code when (1) indicator light of panel is white.

* No further notice if any changes in the manual. Product function depends on the goods. Please feel free to contact our official distributor if any question.

www.ltech-led.com