MiBOXER[®] Mi·Light Subordinate New Brand

Anti-glare RGB+CCT LED Downlight

Model No.: FUT070 / FUT071



Features Deepen the cover D

Prevent glare effectively

Ø RGB+CCT 16 Millions of colors to choose

Color temperature 2700~6500K

Dimmable Saturation control

2.4G RF wireless transmission 2.4G technoloav

Signal transmitting & 6 Modes synchronization

0 Remote control Control distance 30m

Smart phone APP control (2.4GHz gateway is needed)

Support third party voice control \mathbf{P} (2.4GHz gateway is needed)

6W Anti-glare RGB+CCT LED Downlight

Model No · FUT070 Input Voltage: AC100~240V 50/60Hz Power: 6W Working Temp.: -20~60°C CRI: >80 PF: >0.5 Color Temperature: 2700K~6500K Luminous Flux: 550LM Lifespan: 50000 hours Beam Angle: 60° BE[.] 2 4GHz Control Distance: 30m

114mm ——

ø94mm

Hole Size: ø80-85mm

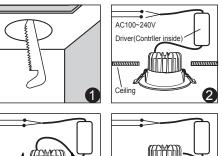
12W Anti-glare RGB+CCT LED Downlight

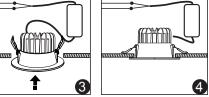
Model No · FUT071 Input Voltage: AC100~240V 50/60Hz Power: 12W Working Temp.: -20~60°C CRI: >80 PF: >0.5 Color Temperature: 2700K~6500K Luminous Flux: 1000LM Lifespan: 50000 hours Beam Angle: 60° RF[·] 2 4GHz Control Distance: 30m



Instructions

- 1. Please open the hole on the ceiling according to the correct size of Diagram 1.
- 2. Connect the driver properly according to the wire connection Diagram 2. And then put the driver and wire into the ceiling from the hole.
- 3. Push in the two spring elements, make sure that they are deployed and anchored on the back of the ceiling Diagram 3 and 4.

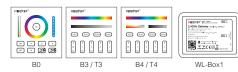




Link / Unlink

Compatible with these remote controls (Purchased separately)





Lighting can be working after linking with remote; for more details, pls read the remote instruction.

NumberDynamic ModeBrightness / Saturation / Speed1Mardi Gras2Automatic color change3Sam4Gemstone5Twilight6American7Fat Tuesday8Party9Slow Color Splash			
2 Automatic color change 3 Sam 4 Gemstone 5 Twilight 6 American 7 Fat Tuesday 8 Party	Number	Dynamic Mode	
3 Sam 4 Gemstone 5 Twilight 6 American 7 Fat Tuesday 8 Party	1	Mardi Gras	
4 Gemstone 5 Twilight 6 American 7 Fat Tuesday 8 Party	2	Automatic color change	
5 Twilight 6 American 7 Fat Tuesday 8 Party	3	Sam	
5 Twilight 6 American 7 Fat Tuesday 8 Party	4	Gemstone	A d'actual de
7 Fat Tuesday 8 Party	5	Twilight	Adjustable
8 Party	6	American	
	7	Fat Tuesday	
9 Slow Color Splash	8	Party	
	9	Slow Color Splash	

Dynamic Mode Sheet

Signal transmitting

One Downlight can transmit the signals from the remote control to another Downlight within 30m, as long as there is a Downlight within 30m, the remote control distance can be limitless.

Modes synchronization

Different Downlight can work synchronously when they are started at different times, controlled by the same remote, under same dynamic mode and within 30m distance.

Signal transmitting & Modes synchronization 42 •)) Downlight Downlight ... Distance 30m Distance 30m

Attention

- 1. When install the lighting fixtures, pls switch off the power to make sure the safty.
- 2. Please check whether the input voltage supply is in accordance with the lighting fixtures.
- 3. Non-professional user cannot dismantle the lighting fixtures directly, otherwise, it may cause fire and electric shock.
- 4. Please do not use lighting fixtures around the mental area and high magnetic field, otherwise, it will badly affect the control distance.

